Step lights



arcluce-us.com 🔎 krio-in







## DESCRIPTION

#### Luminaire

- Extruded aluminium body.
- Die-cast aluminium caps (EN 47100). • Double layer polyester powder paint resistant to corrosion and salt spray fog.
- Silicone rubber gaskets.
- AISI 316 stainless steel external screws.
- Screen made of 5/16" thermal-shock resistant tempered glass.
- 1100 lb static load capacity.
- Can be walked over.

#### Electrical

- Constant voltage luminaire.
- Nominal LED efficacy up to 125lumen/Watt (4000K 500mA CRI>80 Tj=100°C).
  LED life time: >50000h with L80.
- High colour consistency: <3 SDCM.
- LED driver not included.


## Installation

- Recessed installation.
- Steel spring clips.
- Supplied with power cable (10'). • Extruded aluminium recessed box.

Amber color LED on request. 2700K on request.

## **TECHNICAL INFORMATION**

Luminaire power:	3W/ft
Source lumen:	Up to 310lm
LED:	3000K - 4000K, CRI>80



## Step lights

# **KRIO-IN**

## Low power

Family	Model	LED engine	Length	Optics	CCT	Fixture color	Wiring
Q- Ground recessed	KR Krio-in	1 Low power	<b>0</b> 6.3"	5 Ultra-wide flood >60°	<b>2</b> 2700K	US-21 Aluminium	0 VCC 24Vdc
			<b>1</b> 11.81"	7 Asymmetrical	<b>3</b> 3000K		
			<b>2</b> 2' 3.76"		<b>4</b> 4000K		







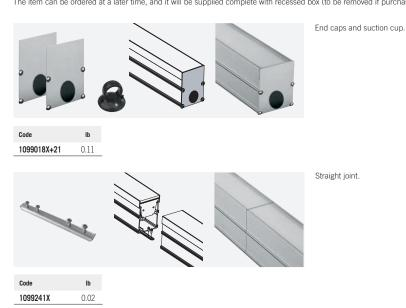
Weight: From 6.39 lb to Length: 0 - 1 - 2 12.56 lb

Optics



## Accessories

It is possible to purchase the recessed box separately, whenever it is necessary to start the installation in advance. The item can be ordered at a later time, and it will be supplied complete with recessed box (to be removed if purchased separately in advance).



 Code
 Ib

 1099130X+21 (L=6° 5/16)
 0.55


 1099131X+21 (L=11° 13/16)
 1.00

 1099132X+21 (L=2° 3° 9/16)
 2.42

Extruded alumimnium installation-box.

21





Customized fittings